Panasonic's LP-V series laser markers utilizes an enhancement of YAG technology called FAYb (Fiber Amplified Ytterbium). These fiber lasers provide several advantages over traditional Nd:YAG systems, such as a better beam quality, smaller housing dimensions, a significantly longer lifetime and lower fixed costs because FAYb systems consume much less power and get by with simple air cooling. Panasonic's LP-V series laser markers can mark nearly all metals using the laser processes of engraving or black marking (annealing). Using the laser processes of internal foaming, carbonization (color change) or bleaching, resins can be marked with outstanding quality.





FLINKENBERG electronics

Product manager Christian Lignell christian.lignell@flinkenberg.fi tel. +358 9 8599 1369 www.flinkenberg.fi



12W short pulse LP-V series FAYb laser marker designed for high quality marking on metal and resin.



Gear wheel



Day/Night design



Electronic components




Keypad




Laser diode



Molded resin parts



Potentiometer



Product nameplates



ICs (DIP)



Improved productivity

High-speed marking

The LP-V series features a high-performance galvano scanner whose acceleration, deceleration, and response speeds exceed those of conventional models by delivering dramatically shorter marking times. Capable of marking up to 700 characters per second and at line speeds of up to 240m/min, the LP-V series improves productivity. The LP-V series automatically determines the most efficient marking order, further reducing marking time. Panasonic's proprietary galvano scanner control technology keeps marking accurate and aligned, even at high speed.

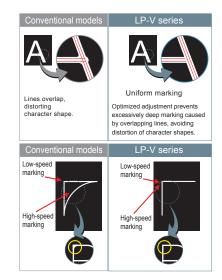
High-quality marking

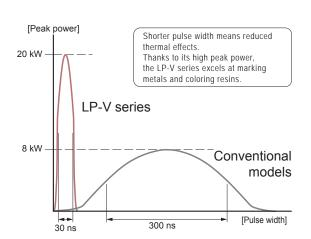
Technologies behind high-quality marking

The LP-V series takes advantage of a number of new technologies compared to conventional models to deliver high-definition marking. Advanced control functionality automatically adjusts marking strength at locations susceptible to deep marking such as the beginning and ends of lines and areas where straight and curved lines intersect.



Coloring of the target material is controlled by adjusting the laser power, scanning speed, and marking pulse cycle for each set character line, logo or code, giving products a broad range of expression. The result is a beautiful and high-quality mark with uniform line depth even at high speeds.





Innovative FAYb laser

12W short-pulse laser

The FAYb laser used in the LP-V series features a high peak power of 20kW, enabling it to generate sharp, deep marking and crisp, black output on metals that require high levels of power. Pansonic's LP-V series has it all, delivering high peak power in a short-pulse laser with low thermal effects to enable beautiful, print-like color marking on resins.

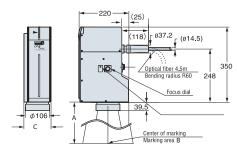


Туре	Small spot	Standard	Wide area	
Item Model	LP-V10U-A55	LP-V10U-C	LP-V15U-C	
Work distance (manually adjustable)	127mm (± 0.7mm)	190mm (± 2mm)	350mm (± 7mm)	
Marking field	55mm x 55mm	90mm x 90mm	160mm x 160mm	
Scanning speed max.	6000mm/s	12	12,000mm/s	
Line speed max.	120m/min	240m/min		
Average output	12W			
Ambient temperature	0 to +40°C (no condensation or frost), storage: -10 to 60°C			
Ambient humidity	35 to 85% RH (no condensation or frost)			
Marking method	Galvanometer scanning method			
Marking laser	FAYb λ = 1.06µm, laser class 4			
Guide laser	Semiconductor λ = 655nm, laser class 2; 1mW			
Array of character	Straight line, proportional/typewriter, arced, tilted			
Type of characters	Capital & small characters, numerals, katakana, hiragana, kanji (JIS level 1 & level 2), symbols, user-defined characters (up to 50 types)			
Bar codes/2D codes	CODE39, CODE128, ITF2/5, NW-7, JAN/UPC/EAN, RSS 14, RSS limited, RSS expanded (GS1 Databar), GS1 Data Matrix, QR, Micro QR, Data Matrix (ECC200), etc.			
Logos/Graphics	VEC, DXF, BMP, HPGL, JPEG, AI*, EPS*			
Cooling method	Forced-air cooling			
Supply voltage	90 to 132VAC or 180 to 264VAC (auto-changing), 50/60Hz			
Power consumption	420W or less (at 200VAC)			
Inputs	Remote, trigger, encoder (A), encoder (B), shutter control, laser pumping, alarm reset, emergency stop, laser stop, etc.			
Outputs	Power supply (+12V), remote, marking ready, marking, marking finished, laser pumping, warning, alarm, confirmation end, counter finish			
Communication ports	RS232, digital I/Os, Ethernet			
Marking condition	Static and marking on the fly			
Functions	counter marking current date/time marking expiry date marking lot marking logos/pictures marking bold marking error	onitor m offset on character setting election ritonal marking ng image display tor adjustment code log display image display	• dual pointer • marking time measurement • font/logo creation/editing • power check/correction • I/O simulation	
Weight of head	9kg		10kg	
Weight of controller	22kg			

* Adobe Illustrator[®] is necessary

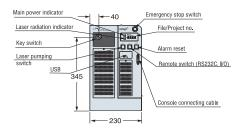
Dimensions

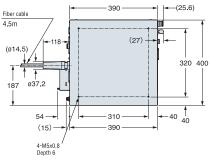
LP-V head



Туре	Marking distance A (mm)	Marking area B (mm)	Lens diameter C (mm)
LP-V10-A55	127	55 x 55	87
LP-V10	190	90 x 90	87
LP-V15	350	160 x 160	106

LP-V controller





* All measurements in mm